



# Twinkle & Learn Tambourine™



© 2011 VTech Printed in China 91-002536-005 (\*\*)

# Dear Parent,

Ever notice the look on your baby's face when they learn something new through their own discovery? These self-accomplished moments are a parent's greatest reward. To help fulfill them, VTech® created the Infant Learning® series of toys.

These unique interactive learning toys directly respond to what children do naturally – play! Using innovative technology, these toys react to baby's interactions, making each play experience fun and unique as they learn age-appropriate concepts like first words, numbers, shapes, colors and music. More importantly, VTech's Infant Learning toys develop baby's mental and physical abilities by inspiring, engaging and teaching.

At VTech<sup>®</sup>, we know that a child has the ability to do great things. That's why all of our electronic learning products are uniquely designed to develop a child's mind and allow them to learn to the best of their ability. We thank you for trusting VTech<sup>®</sup> with the important job of helping your child learn and grow!


sincerely,

Your friends at VTech®

### INTRODUCTION

Thank you for purchasing the VTech® Twinkle & Learn Tambourine™.

Shake, shake, shake to the beat with the VTech® Twinkle & Learn Tambourine™. With real tambourine sounds and tunes, babies will be shaking and tapping along to the music in no time! A cute little ducky adds visual appeal and the tambourine pieces make it hard not to pick up the tambourine and get shaking.



## **INCLUDED IN THIS PACKAGE**

- One VTech® Twinkle & Learn Tambourine™
- One instruction manual.

#### WARNING:

All packing materials, such as tape, plastic sheets, packaging locks and tags are not part of this toy, and should be discarded for your child's safety.

#### ATTENTION:

Pour la sécurité de votre enfant, débarrassez-vous de tous les produits d'emballage tels que rubans adhésifs, feuilles de plastique, attaches et étiquettes. Ils ne font pas partie du jouet.

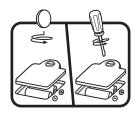
#### NOTE:

Please keep this instruction manual as it contains important information.

# INSTRUCTIONS

### **BATTERY INSTALLATION**

- Make sure the unit is turned OFF.
- Locate the battery cover on the back of the unit. Use a coin or a screwdriver to loosen the screw.
- Install 2 new 'AAA' batteries following the diagram inside the battery box. (The use of new alkaline batteries is recommended for maximum performance.)
- 4. Replace the battery cover and tighten the screw to secure.



### **BATTERY NOTICE**

- The use of new alkaline batteries is recommended for maximum performance;
- Non-rechargeable batteries are not to be recharged.
- Rechargeable batteries are to be removed from the toy before being charged (if removable).
- Rechargeable batteries are only to be charged under adult supervision (if removable).
- · Do not mix old and new batteries.
- Do not mix batteries of different types: alkaline, standard (carbonzinc) or rechargeable (nickel-cadmium)
- Only batteries of the same or equivalent type as recommended are to be used;
- Batteries are to be inserted with the correct polarity.
- Exhausted batteries are to be removed from the toy.
- The supply terminals are not to be short-circuited.
- The toy is not to be connected to more than the recommended number of power supplies.
- Do not dispose of batteries in fire.

WE DO NOT RECOMMEND THE USE OF RECHARGEABLE BATTERIES.

### PRODUCT FEATURES

#### 1. ON/OFF/VOLUME CONTROL SWITCH

To turn the unit ON, slide the ON/
OFF/VOLUME CONTROL SWITCH
to the LOW VOLUME (♠)) position or
to the HIGH VOLUME (♠)) position.
To turn the unit OFF, slide the ON/
OFF/VOLUME CONTROL SWITCH
to the OFF (♠) position.



#### 2. AUTOMATIC SHUT-OFF

To preserve battery life, the VTech®Twinkle & Learn Tambourine™ will automatically power-down after approximately 25 seconds without input. The unit can be turned on again by pressing any button. Please note, shaking the tambourine will not turn the unit back on.

# **ACTIVITIES**


 Slide the on/off/volume control switch to turn the unit on. You will hear a fun sing-along song and phrase. The lights will flash with the sound.



Tap the star button to learn numbers and hear playful phrases and fun sounds. Tap the star button quickly to hear bird sounds. The lights will flash with the sound.



 Shake the tambourine to hear playful phrases, tambourine sounds and music. Shake the tambourine while a melody is playing to hear fun sounds play over the melody. The lights will flash with the sound.



### MELODY LIST

- 1. Camptown Races
- 2. Yellow Rose of Texas
- 3. Peter, Peter, Pumpkin Eater
- 4. Oh, Susanna!
- 5. William Tell Overture

### SING-ALONG SONG LYRICS

Shake, shake the tambourine,

Music is such fun!

Feel the beat, just keep on shaking,

Listen, everyone!

## **CARE & MAINTENANCE**

- 1. Keep the unit clean by wiping it with a slightly damp cloth.
- Keep the unit out of direct sunlight and away from any direct heat source.
- Remove the batteries when the unit will not be in use for an extended period of time.
- Do not drop the unit on hard surfaces and do not expose the unit to moisture or water.

### **TROUBLESHOOTING**

If for some reason the program/activity stops working or malfunctions, please follow these steps:

- 1. Please turn the unit OFF.
- 2. Interrupt the power supply by removing the batteries.
- 3. Let the unit stand for a few minutes, then replace the batteries.
- 4. Turn the unit ON. The unit should now be ready to play again.
- If the product still does not work, replace with an entire set of new batteries.

If the problem persists, please call our Consumer Services Department at 1-800-521-2010 in the U.S. or 1-877-352-8697 in Canada, and a service representative will be happy to help you.

For information on this product's warranty, please call **VTech®** at 1-800-521-2010 in the U.S. or 1-877-352-8697 in Canada.

#### **IMPORTANT NOTE:**

Creating and developing Infant Learning products is accompanied by a responsibility that we at VTech <sup>®</sup> take very seriously. We make every effort to ensure the accuracy of the information, which forms the value of our products. However, errors sometimes can occur. It is important for you to know that we stand behind our products and encourage you to call our Consumer Services Department at 1-800-521-2010 in the U.S. or 1-877-352-8697 in Canada, with any problems and/or suggestions that you might have. A service representative will be happy to help you.

#### Note:

This equipment has been tested and found to comply with the limits for a Class B digital device, pursuant to Part 15 of the FCC Rules. These limits are designed to provide reasonable protection against harmful interference in a residential installation. This equipment generates, uses and can radiate radio frequency energy and, if not installed and used in accordance with the instructions, may cause harmful interference to radio communications. However, there is no

guarantee that interference will not occur in a particular installation. If this equipment does cause harmful interference to radio or television reception, which can be determined by turning the equipment off and on, the user is encouraged to try to correct the interference by one or more of the following measures:

- Reorient or relocate the receiving antenna
- Increase the separation between the equipment and receiver
- Connect the equipment into an outlet on a circuit different from that to which the receiver is connected
- Consult the dealer or an experienced radio/TV technician for help

**Caution:** changes or modifications not expressly approved by the party responsible for compliance could void the user's authority to operate the equipment.

THIS DEVICE COMPLIES WITH PART 15 OF THE FCC RULES. OPERATION IS SUBJECT TO THE FOLLOWING TWO CONDITIONS: (1) THIS DEVICE MAY NOT CAUSE HARMFUL INTERFERENCE, AND (2) THIS DEVICE MUST ACCEPT ANY INTERFERENCE RECEIVED, INCLUDING INTERFERENCE THAT MAY CAUSE UNDESIRED OPERATION.

THIS CLASS B DIGITAL APPARATUS COMPLIES WITH CANADIAN ICES-003.

CET APPAREIL NUMÉRIQUE DE LA CLASSE B EST CONFORME À LA NORME NMB-003 DU CANADA.

CLASS 1 LED PRODUCT